# PERFORMANCE INDICATORS OF CREDIT UNIONS OF LATVIA

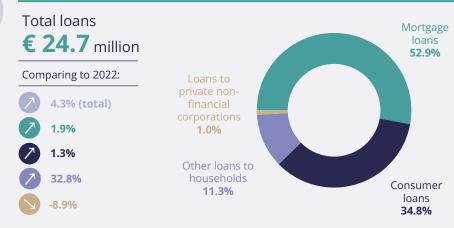


#### Number of credit unions & total assets



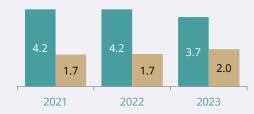


#### Loans

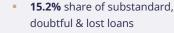


### Loan portfolio quality

Loans & loan provisions, million €



- Substandard, doubtful & lost loans
- Loan provisions

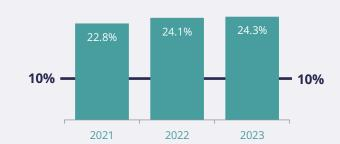


8.2% loan provisions to total loans



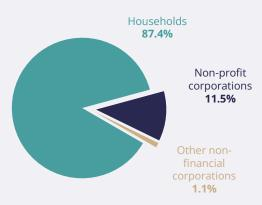
## **Capital ratio**

Capital adequacy (minimum requirement – 10%)





## **Deposits**



Total deposits € 19.5 million

Comparing to 2022:

(total) -6.9%

-7.6%

2.8%

\_...

10.6%



## **Profit & profitability**



-35